# **LE SERIES**

**ELECTRIC SCISSOR LIFTS** 



# **Performance**

Platform Height—Elevated		
3369LE	33 ft	10.06 m
4069LE	40 ft	12.19 m
Platform Capacity		
3369LE	1,000 lb	454 kg
4069LE	800 lb	362 kg
Capacity on Platform Extension	250 lb	113 kg
Lift/Lower Time		
3369LE	38/42 sec	
4069LE	54/50 sec	
Maximum Drive Height		
3369LE	Full Height	
4069LE	30 ft	9.14 m
Weight*		
3369LE	9,760 lb	4,427 kg
4069LE	10,560 lb	4,790 kg
Ground Bearing Pressure		
3369LE	57 PSI	4.01 kg/cm <sup>2</sup>
4069LE	61 PSI	4.29 kg/cm <sup>2</sup>
Drive Speed		
Elevated	0.4 mph	0.64 kmph
Lowered	3.0 mph	4.8 kmph
Gradeability		
2WD	35%	
4WD	45%	
Turning Radius		
Inside	90 in.	2.29 m
Outside	186 in.	4.72 m

# **Standard Specifications**

#### **Tires**

Standard
 Optional
 240/55-17.5 Foam-Filled Non-Marking Tires
 Optional
 Foam-Filled Sand/Turf Tires

#### **Brakes**

• Spring Applied Hydraulically Released Discs

#### **Power Source**

8 x 6V, 370 amp-hr	
20 Amp, Automatic SCR Ch	arger
Series Wound	
Two 5.5 hp Shunt Wound	
6 hp	4.47 kW
4 gal.	15.14 L
	20 Amp, Automatic SCR Ch Series Wound Two 5.5 hp Shunt Wound 6 hp

### **Hydraulic System**

Capacity	8.5 gal.	32.18 L
Pump	Single Section Gear Pump	

<sup>\*</sup>Certain options or country standards will increase weight.



### **Standard Features**

- 65 x 115 in. (1.65 x 2.92 m) Work Platform
- Full Time ATC—JLG Automatic Traction Control System
- Oscillating Axle
- Proportional Direct DC Electric Drive
- Proportional Lift Up
- 110V-AC Receptacle in Platform
- 8 x 6V, 370 amp-hr Batteries
- 3 ft Roll-Out Deck Extension
- On-Board Diagnostics with Common JLG Analyzer
- Fold-Down Hand Rails

- Forklift-able Battery Compartments with Quick Disconnect Couplings
- Moveable, Removable Platform Console Box
- 20 Amp Automatic, SCR Battery Charger
- Battery Charge Indicator in Platform
- 3 Degree Tilt Indicator Light and Alarm
- All Motion Alarm
- Manual Descent
- Tie Down Lugs
- Hourmeter
- Horn

# **Accessories & Options**

- 110V AC Power Pack (Inverter, not available on multi-powered models)
- Flashing Amber Beacon
- · Hydraulic Leveling Jacks
- Platform Work Lights
- QuikCharge GenSet
- All-Wheel Drive

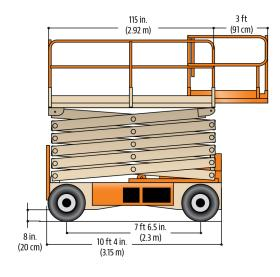
# LE SERIES ELECTRIC SCISSOR LIFTS

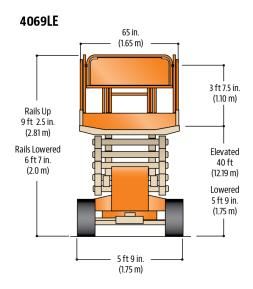


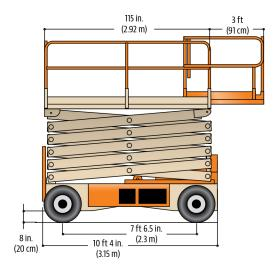
#### **Dimensions**

All dimensions are approximate.

#### 3369LE 65 in. (1.65 m) 3 ft 7.5 in. (1.10 m) Rails Up 9ft (2.74 m) Elevated Rails Lowered 33 ft 6 ft 5 in. (1.96 m) (10.06 m) Lowered 5 ft 6.5 in. (1.69 m) 5 ft 9 in. (1.75 m)







# The JLG "1 & 5" Warranty

We provide coverage for one (1) full year, and cover all specified major structural components for five (5) years. Due to continuous product improvements, we reserve the right to make specification and/or equipment changes without prior notification. This machine meets or exceeds applicable ANSI and CSA requirements based on machine configuration as originally manufactured for intended applications. Please reference the serial number plate on the machine for additional information.



Part No.: 3131502 R011814 Printed in USA



#### JLG Industries, Inc.

1 JLG Drive McConnellsburg, PA 17233-9533 Telephone 717-485-5161 Toll-free in US 877-JLG-LIFT Fax 717-485-6417

www.jlg.com

An Oshkosh Corporation Company