# 1230ES MAST LIFT



### Performance

Platform Height – Elevated	12 ft	3.66 m	
Platform Capacity	500 lb	227 kg	
Lift Time*	12 sec.		
Lower Time*	12 sec.		
Maximum Drive Height	Full Height		
Weight	1,765 lb	800.6 kg	
Drive Speed			
Lowered	3 mph	4.8 kmph	
Elevated	0.5 mph	0.8 kmph	
Gradeability	25%		
Turning Radius			
Inside	5 in.	13 cm	
Outside	4 ft 10 in.	1.46 m	

\*Lift and lower times shown are approximate.

### **Standard Specifications**

### **Power Source**

Charger	20 Amp Automatic	
	(120V/240V - 50/60 HZ)	
Batteries	4 x 6V 220 amp-hr	
Drive	24V Electric, 8 hp (6kW)	
Tires		
Standard	318 x 100 Non-Marking Solid	

#### **Brakes**

• Electric, Friction (On Drive Wheels)

#### **Hydraulic System**

• Capacity

1.88 gal. (7.1 L)

### **Standard Features**

- Industry leading duty cycles
- Controls and electrical system
  common with ES Series scissor lift
- Joystick with fully proportional lift and drive
- All-steel platform deck and rails
- Saloon-style entry gate
- Standard 110 V AC wiring to platform
- Corner tool tray
- Automatic traction control
- Steel swing-out battery doors with heavy duty hinges

- Mechanical Pothole Protection System
- All motion alarm
- Tilt alarm and light
- Battery condition indicatorHorn
- Hourmeter
- Powder paint coating
- Lanyard attachment points
- Integrated lifting and tie-down pointsMachine can be lifted by forks
- from either side
- Pressure check port



## **Accessories & Options**

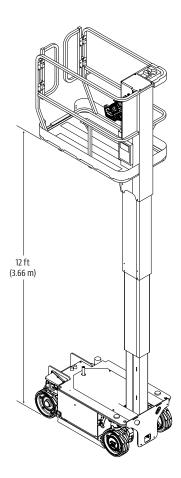
- Flashing amber beacon
- 900W AC Inverter/charge

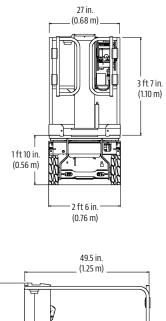


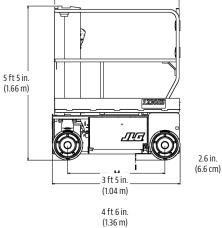


#### Dimensions

All dimensions are approximate.









### The JLG "1 & 5" Warranty

We provide coverage for one (1) full year, and cover all specified major structural components for five (5) years. Due to continuous product improvements, we reserve the right to make specification and/or equipment changes without prior notification. This machine meets or exceeds applicable ANSI and CSA requirements based on machine configuration as originally manufactured for intended applications. Please reference the serial number plate on the machine for additional information.

Part No.: 3131309 R1219\_A92.20 Printed in USA



#### JLG Industries, Inc.

1 JLG Drive McConnellsburg, PA 17233-9533 Telephone 717-485-5161 Toll-free in US 877-JLG-LIFT Fax 717-485-6417 www.jlg.com An Oshkosh Corporation Company